Theory of Music Grade 5 May 2008



Your full name (as on appointment slip). Please use BLOCK CAPITALS.		
Your signature	Registration number	
Centre		

Instructions to Candidates

- 1. The time allowed for answering this paper is three (3) hours.
- 2. Fill in your name and the registration number printed on your appointment slip in the appropriate spaces on this paper, and on any other sheets that you use.
- 3. Do not open this paper until you are told to do so.
- 4. This paper contains **seven (7) sections** and you should answer all of them.
- 5. Read each question carefully before answering it. Your answers must be written legibly in the spaces provided.
- 6. You are reminded that you are bound by the regulations for written examinations displayed at the examination centre and listed on page 5 of the current edition of the written examinations syllabus. In particular, you are reminded that you are not allowed to bring books, music or papers into the examination room. Bags must be left at the back of the room under the supervision of the invigilator.
- 7. If you leave the examination room you will not be allowed to return.

Examiner's use only:			
1			
2			
3			
4			
5			
6			
7			
Total			

Section 1	(10 marks)
-----------	------------

Boxes for examiner's use only

Put a tick (\checkmark) in the box next to the correct answer.

Example

Name this note:



 $D \square$ $C \bigvee$

This shows that you think **C** is the correct answer.

1.1 Name the circled note:



D# □

1.2 Which rest should be put below the asterisk (*) to complete this bar?



1.3 Which is the correct time signature?




1.4 Which note is the enharmonic equivalent of this note?



Gb Fb FΠ

1.5 What is the inversion of this interval?



Perfect 4th Augmented 4th

Minor 3rd

May 2008 (A)

Put a	a tick (\checkmark) in the box next to the correct answer.	Boxes for examiner' use only
1.6	Which note is the subdominant of the minor key shown by this key signature?	
	G# □ D □ B □	
1.7	Morendo means: Dying away Playfully Hushed, subdued	
1.8	Which symbol does not fit with this chord? $Bb^7 \ \square \ V^7 \ \square \ V^7 \ \square$	
1.9	The following ornament is: an acciaccatura an appoggiatura a mordent	
1.10	Name this cadence:	


Amen cadence in D major
Plagal cadence in B minor
Perfect cadence in B minor

Se	ction 2 (15 marks)	Boxes for examiner's use only
2.1	Write a one-octave D flat major scale in crotchets ascending then descending. Use a key signature.	use oilly
2	• •	
2.2	Using quavers, write a broken chord using chord iv of A minor (going up). Use patterns of four notes each time. Finish on the first D above the stave.	
) 4	
Se	ction 3 (10 marks)	
3.1	Continue the rhythm to fit the following phrase.	
	The lion and the unicorn Were fighting for the crown; The lion beat the unicorn All round the town. - Anon.	
	The li - on and the	

Section 4 (15 marks)


Boxes for examiner's use only


4.1 Transpose this melody down a minor 3rd.



Section 5 (15 marks)


5.1 Using crotchets, write out 4-part chords for SATB using the chords shown by the Roman numerals below. Double the root in each case, even if the chord is in first or second inversion.





Section 6 (15 marks)

6.1 Use notes from the chords shown by the chord symbols to write a tune above the bass line. Decorate your tune once you have the main harmony notes in place.



Please turn over for Section 7

May 2008 (A) Grade 5

Section 7 (20 marks)

Look at the following song and answer the questions opposite and overleaf.



Grade 5 May 2008 (A)

Boxes for 13 neath the trees___ are found. 2. The winter gives us pleasure 3. But when the birds are singing, On icy, snowy days O that's the time for me, In snug and cosy leisure When brooks and streams are springing Beside the cheerful blaze, And violets blossom free. But now we've not been able There's sledging and there's skating Across the glitt'ring lake, To cross the muddy yard, And steaming kettles waiting And Dobbin's in his stable And slabs of frosted cake. And still it's raining hard. 7.1 In which key is this song?_____ 7.2 In what form is this song composed? 7.3 Describe the harmonic rhythm in bars 1 and 2. Describe the harmonic rhythm in bars 13-14. 7.4 7.5 What do you notice about the pitch of bars 1 and 2 (voice part)?

Bracket (¬¬) the cadence where the song briefly modulates to the dominant major.

7.6

examiner's use only

May 2008 (A)

Grade 5

	Boxes for examiner' use only
Look at the bass part in bar 12. How does it differ from the rest of the bass part?	
Write appropriate Roman numerals below the last two bars of this song.	
Name the upper auxiliary note in bar 7 (piano part).	
What do you notice about the pitch in bar 3 and bar 7 (voice part)?	
	Write appropriate Roman numerals below the last two bars of this song. Name the upper auxiliary note in bar 7 (piano part).